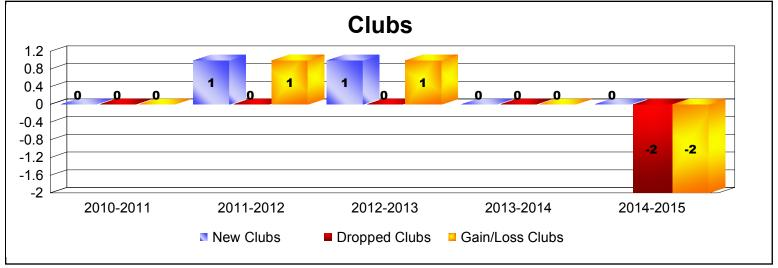
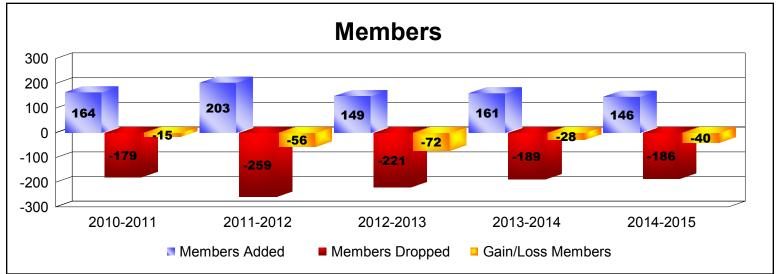
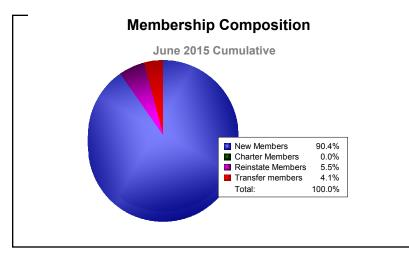
District 17 K

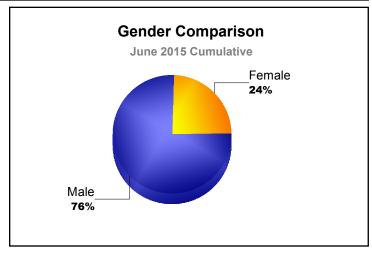
As of June 2015 Cumulative

Year	New Clubs	Dropped Clubs	Gain/ Loss Clubs	New Members	Charter Members	Reinstate Members	Transfer Members	Total Member Added	Total Members Dropped	Gain/ Loss Members
2010-2011	0	0	0	140	0	11	13	164	-179	-15
2011-2012	1	0	1	167	21	4	11	203	-259	-56
2012-2013	1	0	1	118	20	3	8	149	-221	-72
2013-2014	0	0	0	149	0	6	6	161	-189	-28
2014-2015	0	-2	-2	132	0	8	6	146	-186	-40
Average	0	0	0	141	8	6	9	165	-207	-42









MBR0065 Page 1 of 1 7/23/2015 9:11:21AM